



BIVCO valves are considered all-purpose valves because they can be tailored in the right combination of materials for the job at hand...for liquids, including acids, alkalais, formaldehyde, solvents, oils, gasoline, water, sea water, deionized water, pharmaceutical liquids, steam condensates, refrigerants...for gases including air, oxygen, argon, helium, nitrogen, dry chlorine, sulphur dioxide...for vapors including saturated steam, wet chlorine, and various others.

#### **Operating Characteristics**

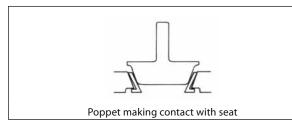
- Versatility BIVCO valves may be used in either liquid or gas systems.
- **No Leakage** Bubble-tight sealing is provided even at very low-pressure differentials.
- **Fast Response** The poppet design, which is light in weight and functions as "sail", is acted upon by fluid in the system to cause rapid and full opening of the valve regardless of installed position.
- Dependability The use of PTFE or other high performance plastic materials provides resiliency to shock and long life under various conditions.
- Low Pressure Drop Large passageways provide flow characteristics with lower pressure drop than competing valves.

- **Non-sticking** The free-floating seat and poppet design prevents sticking due to canting of the disk member. PTFE used in seats and poppets is self-lubricating and resistant to corrosion.
- **Noise Free** Chatter due to pulsation in the fluid system is absorbed by the resilient materials and unique design of the seat and poppet.
- Adaptable to Most Fluids Standard bronze, brass, steel, and stainless steel valves with PTFE seats and poppets are suitable for a wide range of fluids. Valves with bodies of PTFE are BIVCO specialties for corrosive fluids.

### How it Works

#### The BIVCO Floating Seat and Poppet

The operating principles of BIVCO valves are unique. The conical seat of PTFE or other high performance plastic fits loosely when snapped in place and then becomes free floating, permitting horizontal, vertical and radial movement. In the closed position, the wedge-like action of the conical poppet seals the seat against the body, assuring positive, bubble-tight sealing. In the open position, the seat again becomes free floating.



#### **Circle Seal Controls**

2301 Wardlow Circle • Corona, CA 92880 Phone (951) 270-6200 • Fax (951) 270-6201 www.circlesealcontrols.com

Poppet in closed position

### Lift Type: 1000 Series

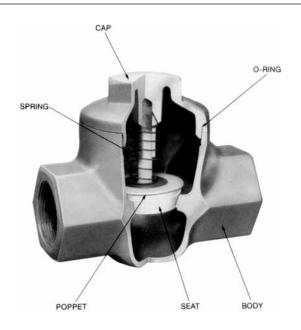
Bodies of Cast Bronze or Stainless Steel

#### Description

BIVCO 1000 Series are highly reliable lift type models which provide positive, zero leakage sealing and lowpressure drop. The standard model has NPT Female end connections. Other models are available including configurations with socket ends for welding or soldering to pipe, and with flanged ends. All models are normally supplied with light springs for nominal 0.5 psig cracking pressure. Valves may be ordered with no spring or with springs in a range of cracking pressures.

#### **Special Features**

Large seating areas provide very sensitive opening pressures and fast response. Seats, poppets and o-rings are easily replaced. Poppet is backstopped by a guide to prevent overstressing spring. Operation is chatter-free.



### In-line Type: 3000 / 4000 Series

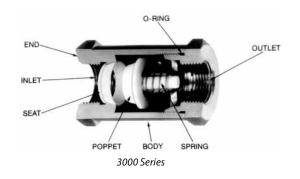
Bodies of Machined Bar Stock


#### Description

BIVCO 3000 / 4000 Series of check valve models are designed to work with the same floating seats and poppets as the 1000 Series. The standard model has NPT Female end connections. Other models are available, including configurations with socket ends for welding or soldering to pipe, and with flanged ends. All models are normally supplied with light springs for nominal 0.5 psig cracking pressures. Valves may be ordered with no spring or with springs in a range of cracking pressure. Standard body materials are brass, stainless steel, and carbon steel. See "How to Order" chart.

#### **Special Features**

Large seating areas provide sensitivity and fast response. In-line models exhibit extremely low-pressure drop and can be truly called full flow valves. Poppet is backstopped by a guide to prevent overstressing the spring. Operation is chatter-free.





4000 Series

### **BIVCO Valve Applications**

Besides check and valve functions, all purpose BIVCO valves are designed for pressurizing, vacuum breaking or holding, positive shutoff, antisiphoning, back flow protection and foot-valve operations. Successful applications of BIVCO valves include the following industrial processes:

- Chemical processing Metallurgical processing Photographic filmmaking Nuclear power Water purification Steam heating systems Pharmaceutical processing Research laboratories
- Gas compression Food processing Plastics manufacturing Naval ships instrumentation Oil / water separation Paper making Chlorine battery development Beverage bottling equipment
- Plating processed Missile systems Fuel handling Distillation processes Refrigerant handling Original equipment manufacturing

### **Applications by Valve Type and Series**

BIVCO valves are considered all-purpose valves because they can be tailored in the right combination of materials for the job at hand...for liquids, including acids, alkalais, formaldehyde, solvents, oils, gasoline, water, sea water, deionized water, pharmaceutical liquids, steam condensates, refrigerants...for gases including air, oxygen, argon, helium, nitrogen, dry chlorine, sulphur dioxide...for vapors including saturated steam, wet chlorine, and various others.

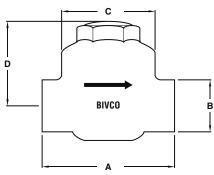
#### **BIVCO Lift Type 1000 Series**

- Check valve in oxygen and air line downstream of control valve
- Check valve for process gas
- · Check valves in nitrogen lines, subject to radiation
- Vacuum breakers in vapor system of water desalinization
  equipment
- Check valves for steam condensate, temperature 180°–200° F
- Air vent and liquid flow control valves in oil-water separation

#### BIVCO In-line Type 3000 / 4000 Series

- Check valve in hydrofluoric acid feed line.
- Check valve for steam to prevent back flow of caustic materials
- Check valve for use in dry chlorine service
- Check valve for service in formic acid and formaldehyde
- Check valve in chlorine purge rotometer line
- Check valve in packaging equipment for precise metering of pharmaceutical liquids
- · Check valve between stages of rotary air compressor
- Check valve in caustic soda and water system for cleaning pipes in milk plant
- Check valve for hot caustic liquor
- Check valve in air line to prevent back flow of carbonated beverage
- Check valves in steam system for return condensation, chlorine present

## Dimensions (inches), Technical Data & Cv Ratings



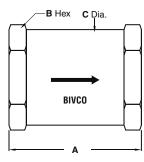
#### Model 1000 Series Lift Check: Bronze

Part No.	Size	A Length	B Hex	C Dia.	D	Cv* (Nominal)
1006	3∕8	<sup>25</sup> /16	1	15%	15%	2.75
1008	1⁄2	23/4	11/8	115/16	113/16	4.37
1012	3⁄4	31/2	13%	<sup>21</sup> / <sub>16</sub>	<sup>25</sup> /16	8.40
1016	1	45%	13⁄4	<sup>3</sup> 1⁄16	<sup>213</sup> /16	12.76
1020	11/4	53/4	21/4	<sup>39</sup> /16	35%	16.70
1024	11/2	61/4	21/2	41⁄16	33%8	21.77
1032	2	71/2	3	<sup>4</sup> %6	41/2	32.02

#### Model 1000 Series Lift Check: CRES 316

Part No.	Size	A Length	B Hex	C Dia.	D	Cv* (Nominal)
1008	1⁄2	4	13%	23/4	23%	4.37
1012	3⁄4	4	13%	23/4	23%	8.40
1016	1	45%	13/4	<sup>3</sup> 1⁄16	213/16	12.76
1020	11/4	53/4	21/4	<sup>39</sup> ⁄16	35%	16.70
1024	11/2	61/4	21/2	41⁄16	33%8	21.77
1032	2	71/2	3	4%16	<sup>4</sup> %16	32.02

\* Flow coefficient (Cv) with standard 0.5 psig spring



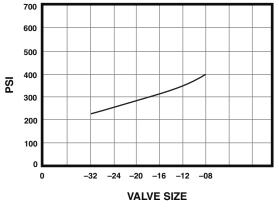
#### **3000 Series In-line**

Part No.	Size	A Length	B Hex	C Dia.	Cv* (Nominal)
3004	1⁄4	21/4	11/8	11/8	2.96
3006	3/8	<sup>27</sup> / <sub>16</sub>	13/8	13/8	6.18
3008	1⁄2	27/8	11/2	11/2	10.88
3012	3⁄4	33/8	2	2	18.25
3016	1	33⁄4	21/4	21/4	24.81

#### 4000 Series In-line

Part No.	Size	A Length	B Hex	C Dia.	Cv* (Nominal)
4020	11/4	6	3	31/2	35.00
4024	11/2	6	3	31/2	36.50
4032	2	<sup>6</sup> %6	31/2	4	51.15
4048	3	<sup>103</sup> /16	51/4	61/2	70.05

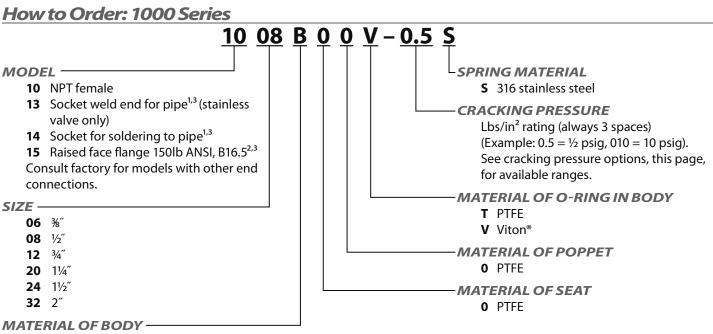
#### Operating Pressure Range 1000, 3000, And 4000 Series @ 70° F (See Temperature Derating Table)



Note: Pressure in reverse direction limited to 120 psig.

# Temperature derating factor 'K' for maximum allowable reverse pressure at given ambient and/or media temperature

°F	73	150	212	250
'K' PTFE	1.0	0.65	0.47	0.34



- B Bronze, B-62 cast
- Stainless steel, 316 cast

#### Notes

- <sup>1</sup> Dimensions of socket ends are available on request. <sup>2</sup> Model with raised face 150 lbc. Elapso is available to
- Model with raised face 150lbs. Flange is available to special order in sizes ¾" through 2" in bronze or stainless steel. Dimensions supplied on request.
- <sup>3</sup> A minimum order of 10 pieces is required.

#### **Repair Kit**

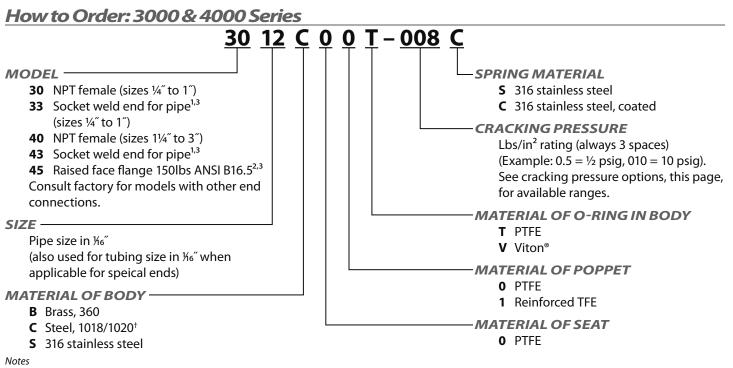
In normal service the only parts which may require replacement are the seat, poppet and o-ring. A complete repair kit may be ordered, specify kit followed by the complete valve part number.

#### **PSIG Cracking Pressure Options/Ranges for 1000 Series**

Part No.	Nominal	_0.5	_002	_004	_006	_008	_010
1000 Corios	Maximum	1.0	2.6	5.2	7.7	10.3	13.0
1000 Series	Minimum	0.2	1.6	3.2	4.8	6.4	7.8

#### Leakage

1 cc/min at 0–5 psig Zero at 5 psig to proof



- <sup>1</sup> Dimensions of socket ends are available on request.
- <sup>2</sup> Model with raised face flange is available to special order. Flange is slip-on type welded to nipple in socket weld end of valve. Dimensions supplied on request.
- <sup>3</sup> A minimum order of 10 pieces is required. 1" and above
- <sup>4</sup> For 4048 Series, consult the factor.
- *†* For 3000 Series, not available for PED applications.

#### **Repair Kit**

In normal service the only parts which may require replacement are the seat, poppet and o-ring. A complete repair kit may be ordered, specify kit followed by the complete valve part number.

#### PSIG Cracking Pressure Options/Ranges for 3000 & 4000 Series

Part No.	Nominal	_0.5	_002	_004	_006	_008	_010
3000 Series	Maximum	1.0	2.7	5.3	7.9	10.5	13.2
4000 Series	Minimum	0.2	1.6	3.1	4.8	6.4	8.0

#### Leakage

1 cc/min at 0–5 psig Zero at 5 psig to proof

### For Your Safety

It is solely the responsibility of the system designer and user to select products suitable for their specific application requirements and to ensure proper installation, operation, and maintenance of these products. Material compatibility, product ratings and application details should be considered in the selection. Improper selection or use of products described herein can cause personal injury or property damage.